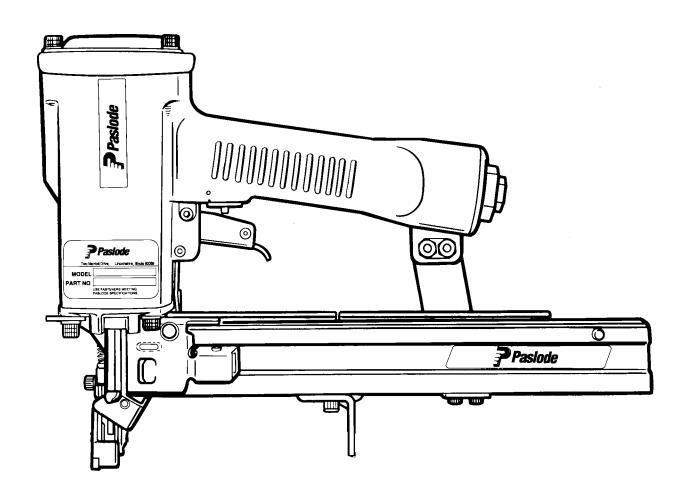


MODEL 3150/38 W16R STAPLER



TOOL SCHEMATIC AND PARTS

IMPORTANT!

DO NOT DESTROY

Always refer to safety and maintenance manual #403606 for detailed information on this tool. It is the customer's responsibility to have all operators and service personnel read and understand this information.

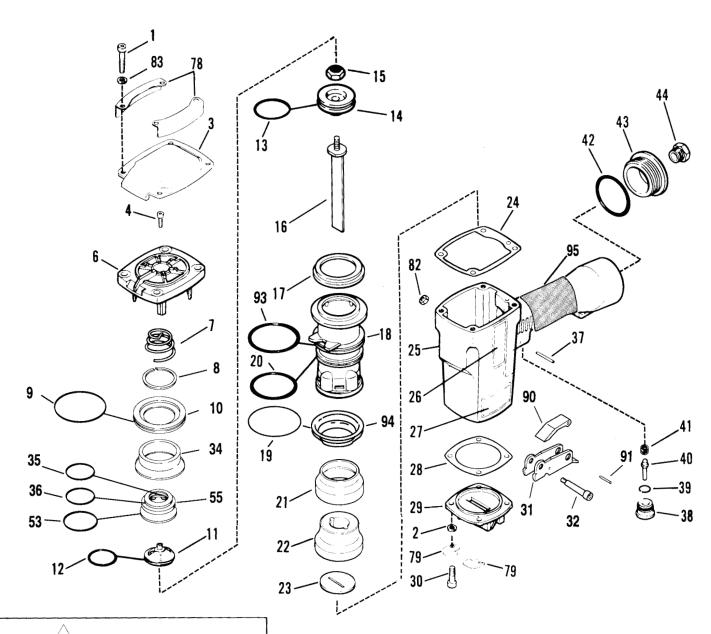
PARTS LEGEND 3150/38 W16R, 402700

				l			
1	092735	4	Socket Head Capscrew, 1/4-20 x 1-1/4"	47	402741	1	Rail Bracket
2	002187	4	Lock Washer, 1/4"	48	004224	6	Socket Head Capscrew, #10 - 32 x 3/8"
3	402726	1	Air Deflector	50	402629	2	Hardened Washer
4	006310	1	Socket Head Capscrew, #6-32 x 1/2"	51	402737	1	Intermediate Work Contacting Element
6	402704	1	Cap	*52	402738	1	Spring
7	402717	1	Conical Spring	*53	092773	1	"O" Ring
8	404230	1	Retaining Ring	54	404699	1	Lower Work Contacting Element
*9	091537	1	"O" Ring, Main Valve Assembly	55	404056	1	Lower Valve Piston
10	404122	1	Upper Valve Piston	*56	402734	1	Spring
11	404055	1	Post Main Valve	57	402756	1	Front Guide
*12	404256	1	"O" Ring, Main Valve Post	59	404698	2	Roll Pin Assembly
*13	402723	1	"O" Ring, Piston	60	404843	1	Back Plate
14	403563	1	Piston	61	402730	1	Pivot Pin, Front Guide
15	403582	1	Jam Nut	62	402762	1	Roll Pin, 5/32" Dia. x 1-3/4" Lg.
*16	404182	1	Driver Blade	63	405078	1	Spring, Front Guide Latch
17	402725	1	Seal, Sleeve	64	402761	1	Latch, Front Guide
18	405245	1	Sleeve	65	402486	1	Retaining Washer
*19	402728	1	"O" Ring, Sleeve	**66	500457	1	Warning Sign
*20	402729	1	"O" Ring, Sleeve	67	402748	1	Pivoting Rail Cover Assembly
21	403854	1	Retainer, Bumper	68	404848	1	Rail and Rail Cover Assembly
*22	403855	1	Bumper	69	402731	1	Logo, Rail
23	402754	1	Seal, Driver Blade	70	402740	1	Roll Pin, 3/32" Dia. x 7/16" Lg.
*24	402707	1	Gasket, Cap	71	402758	1	Latch, Follower
25	402701	1	Housing	72	402759	1	Spring, Follower Latch
26	404939	2	Logo, Housing	73	091568	1	Binding Head Screw, #6-32 x 1/4"
27	096893	1	Nameplate	*74	091532	1	Negator
*28	402708	1	Gasket, Flange	75	091534	1	Drum, Negator
29	402706	1	Flange	76	402743	1	Pin, Negator Drum
30	091545	4	Socket Head Capscrew, 1/4-20 x 7/8"	77	402760	1	Follower
31	405144	1	Trigger	78	402782	2	Wear Shield, Cap
32	402079	1	Pin, Trigger	79	402783	2	Wear Plate, Flange
33	402668	1	Retaining Washer	80	402769	1	Shingle Guide
34	404054	1	Seal Main Valve	81	403211	1	Rail Wear Button
*35	090927	1	"O" Ring	82	404325	1	Stop Nut
*36	092775	1	"O" Ring	83	091447	4	Flat Washer, 1/4"
37	026133	2	Roll Pin, 1/8" Dia. x 1" Lg.	86	092037	1	Flexloc Nut #10-32
38	401958	1	Valve Body	87	402736	1	Flat Washer
*39	092174	1	"O" Ring, Valve Body	88	402765	1	Lower Work, Contacting Element
40	097746	1	Valve Pin	89	402763	1	Upper Work, Contacting Element
41	097748	1	Spring, Valve Pin	90	405147	1	Lever, Trigger
1	091591	1	"O" Ring, End Plug	91	005849	1	Roll Pin
43	401940	1	End Plug	93	091966	1	"O" Ring
44	091622	1	Reducing Pipe Bushing	94	405243	1	Flange, Sleeve
▲ 45	004502	4	Socket Head Capscrew, #10-32 x 5/8"	95	500488	1	Grip, Handle
46	092037	6	Flexloc Nut, #10-32	96	403716	2	Socket Head Capscrew 10-32 x 5/16"

Denotes normal wear items.
 ** Make sure warning label (500457) is properly affixed.
 Replace if necessary. Label available at no charge through the Service Dept.

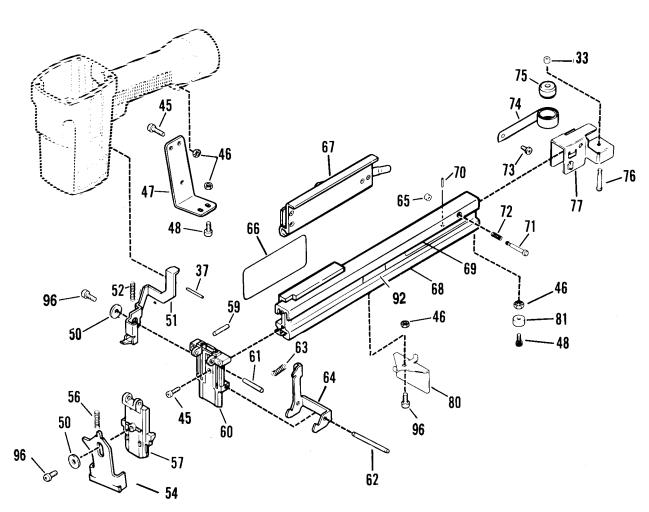
▲ Apply Loctite 242 (Blue) Part No. 093500

[→] Denotes new change.

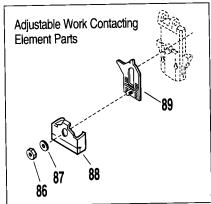


WARNING

All parts must be periodically inspected and replaced if worn or broken. Failure to do this can affect the tool's operation and present a safety hazard.



OPTIONAL:



PARTS OFFERED AS ASSEMBLIES

404345 Piston Assembly

Includes

*13 402723 1 "O" Ring, Piston

14 403563 1 Piston

15 403582 1 Jam Nut

16 404182 1 Driver Blade

404188 Main Valve Assembly

Includes

8 404230 1 Retaining Ring

*9 091537 1 "O" Ring, Main Valve Assembly

10 404122 1 Upper Valve Piston

34 404054 1 Seal, Main Valve

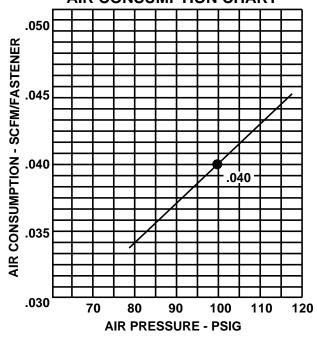
*35 090927 1 "O" Ring, Main Valve Assembly

*36 092775 1 "O" Ring, Main Valve Assembly

*53 092773 1 "O" Ring, Main Valve Assembly

55 404056 1 Lower Valve Piston

AIR CONSUMPTION CHART



402408 Trigger Assembly

Includes

31 405144 1 Trigger 90 405147 1 Lever, Trigger

91 005849 1 Roll Pin

402709 Cap Assembly

Includes

4 006310 1 Socket Head Capscrew, #6-32 x 1/2"

6 402704 1 Cap

7 402717 1 Conical Spring 11 404055 1 Post, Main Valve

12 404256 1 "O" Ring, Main Valve Post

404188 1 Main Valve Assembly

SAFETY INSTRUCTIONS

WEAR EYE AND HEARING PROTECTION



Always wear hearing protection and eye protection devices, including side shields when operating or working in the vicinity of a tool.



DO NOT EXCEED MAXIMUM RECOMMENDED AIR PRESSURE



Operate the tool using only the recommended air pressure. Do not exceed the maximum air pressure marked on the tool. Be sure the air pressure gauge is operating properly and check it at least twice a day.

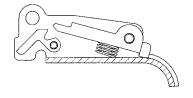


Never use any bottled air or gases such as oxygen to operate the tool since they could cause the tool to explode.

ACCESSORIES

Sequential Operating Kit

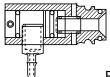
This special attachment is designed for sequential operation. The operator must depress and hold the work contacting element against the work surface before pulling the trigger. This sequence must be repeated each time the tool drives a fastener.



ACCESSORIES Continued

Remote Fire Valve

This valve via a positive air signal allows a machine mounted tool to be operated from an automatic air valve or foot pedal system.



Part No. 1X0713

Adjustable Foam Contacting Element

This is a wide-foot, cast and brazed assembly that replaces the standard 3000-W16 series work contacting element. This assembly is intended for foam sheathing applications and on machine-mounted tools.



Note: Must be used in combination with #402763 - upper WCE. Part No. 402997

Rear Activating Foam Contacting Element

This is a rear-activating, welded-wire work contacting element. It replaces the standard 3000-W16 series work contacting element where rear activation is needed.



Part No. 1X1026

Heavy Duty Single Guide

A larger surface shingle guide for the 3150-W16R to improve the balance of the tool when used on roofing applications. Also allows proper placement of fastener into shingle.



Part No. 1X1227

→	Lubricants and Loctite Loctite 242 (Blue) 1 oz Lubricating Oil 16 oz.	Part No. 093500 Part No. 403720	Wide Crown Stapler Repair Kit This kit repairs all air leaks except for the trigger valve.			
	Lubricating Oil with Antifreeze Chemplex 710 Lubricant 1 lb.	Part No. 219090 Part No. 403734	Part No. 219222			
	Degreaser Cleaner		Trigger Valve Repair Kit			
	Ideal Cleaner for all Paslode Tools	Part No. 219086	This kit repairs all trigger valve air leaks. Part No. 219224			
	Belt Hook Attaches to cap of tool enabling you to carry tool on belt holder.	Part No. 219017	Safety Glasses Clear Part No. 402510			
		1 411101210011	Tinted Part No. 402512			
	elt Hook Holder taches to work belt and carries of using the above belt hook. Part No. 219028		Large Nylon Tool Bag Soft-sided heavy duty nylon tool bag ideal to protect your tool. Part No. 219246 ◆			